



All Party Voucher Type Wise Transaction Summary – 1.0



Alpha Automation Pvt. Ltd.

Head Office

104-The Grand Apurva, Nr. Hotel Fortune Palace,

Nr. Digjam Circle, Airport Road - JAMNAGAR -Gujarat (India)

Phone No.: +91-288-2713956/57/58, 9023726215/16, 9099908115, 9825036442

Email : mail@aaplautomation.com

Branch Office

Rajkot : 807-Dhanrajni Complex, Nr. Hotel Imperial Palace, Dr. Yagnik

Road, RAJKOT (Gujarat).

Gandhidham: 92-GMA Building, 2nd Floor, Plot No. -297, Sector-12B.

GANDHIDHAM (Gujarat)

All Party Voucher Type Wise Transition Summary.1.0



© 2020 Alpha Automation Pvt. Ltd. All rights reserved.

Tally, Tally 9, Tally. ERP, Tally. ERP 9, Shoper, Shoper 9, Shoper POS, Shoper HO, Shoper 9 POS, Shoper 9 HO, TallyDeveloper, Tally. Server 9, Tally Developer, Tally. Developer 9, Tally. NET, Tally Development Environment, TallyPrime, TallyPrimeDeveloper, TallyPrime Server, Tally Extender, Tally Integrator, Tally Integrated Network, Tally Service Partner, TallyAcademy & Power of Simplicity are either registered trademarks or trademarks of Tally Solutions Pvt. Ltd. in India and/or other countries. All other trademarks are properties of their respective owners.

Version: Alpha Automation Pvt. Ltd. / All Party Voucher Type Wise Transition Summary. /1.0/ Nov-2020.

All Party Voucher Type Wise Transition Summary.1.0



All Party Voucher wise Transaction <u>summary - 1.0</u>

Introduction

This module facilitates the user to view All Party's Voucher type wise Transaction Summary Report. User can view all the details of party like Total Amount of - Sales, Sales Order, Purchase, Purchase Order, Payment, Receipt, Debit note, Credit Note, Delivery Note, and Journals etc. in one shot

Benefits

• This is helpful to user in quick decision making as user is Able to view all the details at one place.

What's New?

• Compatible with Tally Prime

Important!

Take back up of your company data before activating the Add-on.

Once you try/purchase an Add-on, follow the steps below to configure the Add-on and use it.

Installation

- 1. Copy the TCP file in TallyPrime Folder.
- 2. Gateway of Tally \rightarrow F1 (Help) \rightarrow TDL & Add-on \rightarrow F4 (Manage Local TDL) \rightarrow Select Yes in Load TDL on Startup and give the file name of TCP File. After pressing the Enter Key will show TDL Status which should be as Loaded.

System requirements:

No additional hardware / software infrastructure is required for executing and operation this applications module




1. Activate the Add-on.

For TallyPrime Release 1.0

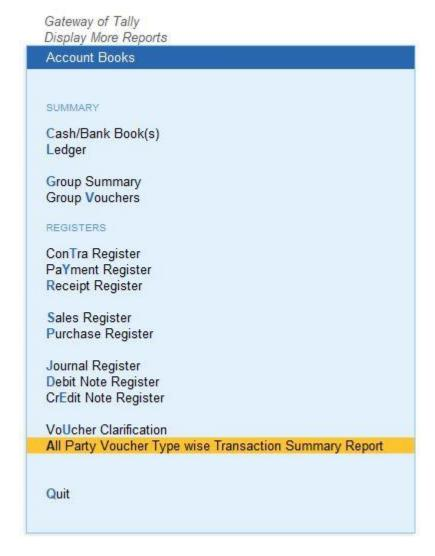
Go to Gateway of Tally → F1: Help → TDL & Add-On → F6: Add-On Features. Alternatively, you may press CTRL + ALT + T from any menu to open TDL Management report and then press F6: Add-On Features

Set "Yes" to the options "All Party Voucher Type wise Transaction Summary?"



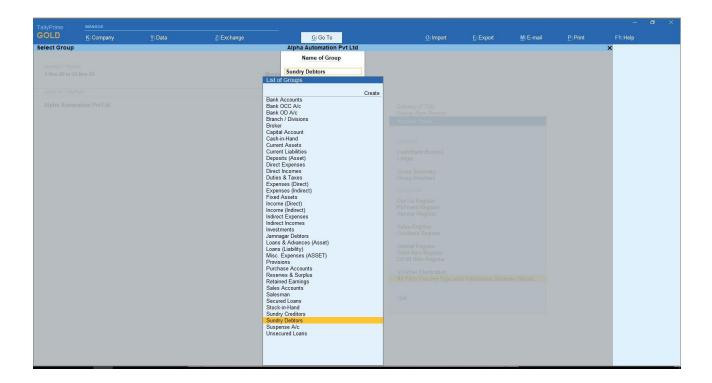


1. Gateway of Tally \rightarrow Display \rightarrow Account Books \rightarrow All Party Voucher Type Wise Transaction Summary as below.



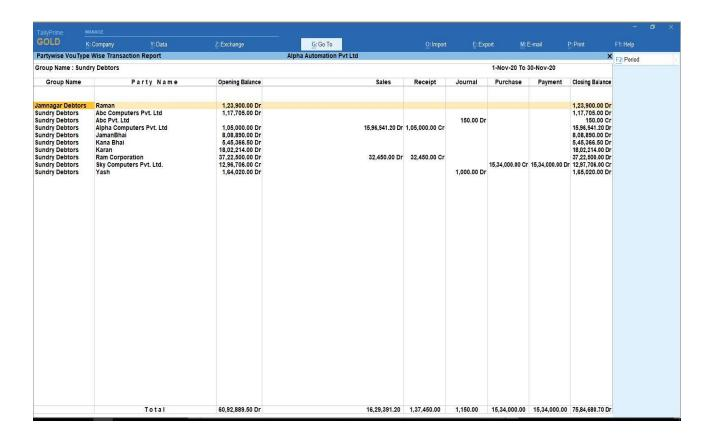


2. Select Any Group Name as below.





3. All Party Voucher Type wise Transaction Summary Report for a Particular Group will Be display as below.





FAQ

Which version/release of TallyPrime does the add-on support?

This add-on will work only from Tally Prime Release 1.0 onwards.

How will I get support for this add-on?

For any functional support requirements please do write to us on mail@aaplautomation.com or call us at +91-288-2713956/57/58, +91-9023726215/16, 9099908115, 9825036442.

If I need some enhancements / changes to be incorporated for the add-on, whom should I contact?

Please to write to us on <u>mail@aaplautomation.com</u> with your additional requirements and we will revert to you in 24 hours.

Will new features added be available to us?

We offer one year availability of all support and new features free of cost. After one year, nominal subscription cost will be applicable to you to continue to get free support and updates.

What will happen after one year?

There is no fixed annual charge to be payable mandatory. However if any changes are required in our Add-On to make compatible with New Release of TallyPrime then the modification Charges will be applied.

I am using a multi-site. Can I use the same Add-on for all the sites?

No, one Add-on will work only for 1 site. You need to purchase again if you want to use the same Add-on for more sites.

TDL Management screen shows errors with the Add-on. What do I do?

Check whether the error is because of the Add-on or because of clashes between 2 TDLs (An add-on is also a TDL). In case of clashes, disable one or more TDLs and check which TDL has the error. If the Add-on has a problem, you can report it to us.



My Tally went into educational mode after installing the add-on. What do I do? Go into Gateway of Tally \rightarrow Press F1 (Help) \rightarrow TDL & Add-on \rightarrow Press F4 and remove the Add-on from the list and Restart Tally.